

# Supplier Explorer Training University of California



# Agenda

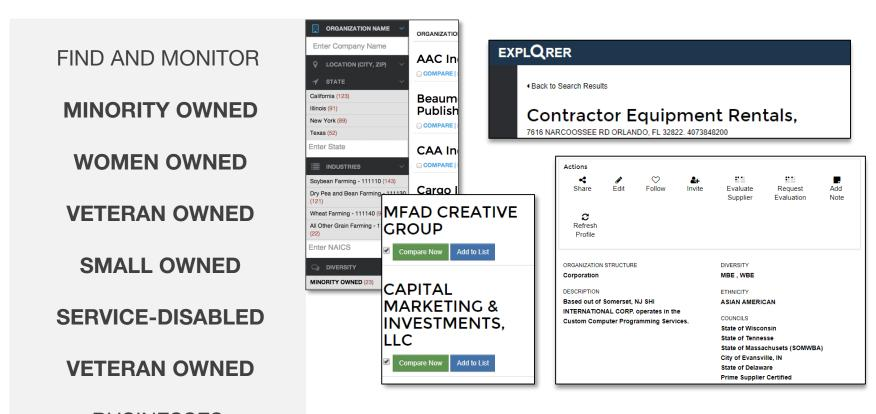
- Explorer Professional Training
- Getting Access
  - Key Features & Functionalities
  - System Walkthrough
- Questions



# What is it? A user interface to search CVM's:

#### **DIVERSE SUPPLIER DATABASE**

1+ million suppliers, 1.6 million certifications from over 300+ agencies





BUSINESSES



### **Diversity Classification Acronyms**

MBE	MINORITY-OWNED BUSINESS
WBE	WOMAN-OWNED BUSINESS
SMALL	SMALL BUSINESS
VET	VETERAN-OWNED BUSINESS
WOSB	WOMAN-OWNED SMALL BUSINESS
SDB	SMALL DISADVANTAGED BUSINESS
SELF_SDB	SELF CERTIFIED SMALL DISADVANTAGED BUSINESS
DBE	DISADVANTAGED BUSINESS

HUB	HUBZONE BUSINESS
8A	8(A) SMALL BUSINESS
SDVET	SERVICE-DISABLED VETERAN-OWNED BUSINESS
HBCU	HISTORICALLY BLACK COLLEGE AND UNIVERSITY
DISABLED	DISABLED-OWNED BUSINESS
ANC	ALASKAN NATIVE CORPORATION
ACDBE	AIRPORT CONCESSIONAIRE DISADVANTAGED BUSINESS ENTERPRISE
LGBT	LESBIAN GAY BISEXUAL TRANSGENDER OWNED BUSINESS



### Why use it?

# • FINDONEW SUPRISERS-ISMALL BUSINESS FIRST-INSTAGED by your company

- Accharge her histar en apprision of the composition of th
  - reqhieekneptsn status of suppliers for reporting
- Build Pre-qualified diverse supplier lists

#### • GET UPDATES ON YOUR DIVERSE SUPPLIERS

- Notifications on changes
- New certifications or status changes

#### LOOK UP YOUR SUPPLIERS

- Suppliers used by your company
- Shared supplier lists for specific commodities
- Check up on status of suppliers for reporting

#### TRACK SUPPLIERS YOU MEET

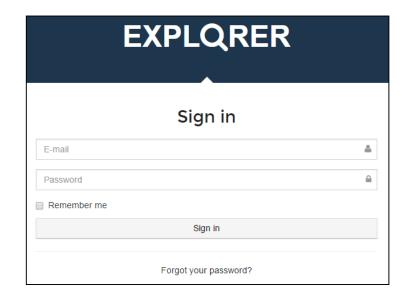
- Add to "My Suppliers" list
- Follow suppliers for updates

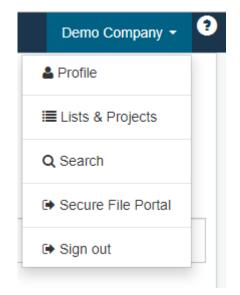


#### Login and Password: https://explorer.supplier.io/Login/sign in

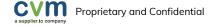
**Temporary Password:** Once you have received an email with a password link (48 hours validity), sign into the application using the password that you set for yourself.

**Change Password:** Look for your name in the upper right-hand corner and open the dropdown menu. Click on Profile to change your password.









### Searching Suppliers



Enter the name of a specific company or a keyword.

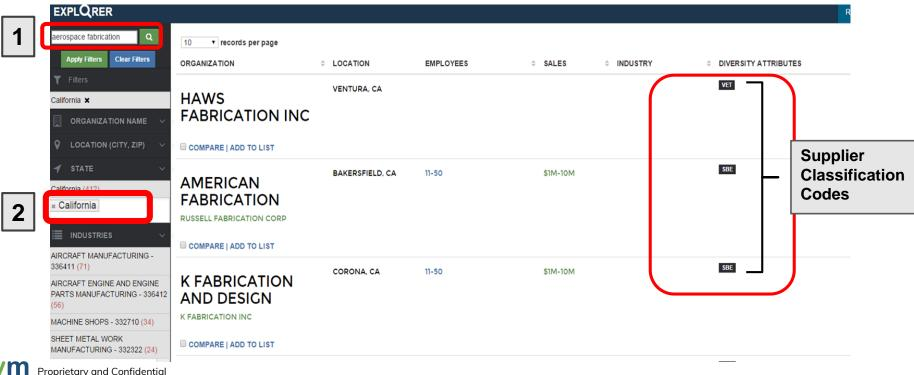
- Click Search Entire Database for all suppliers that match the criteria
- Click Search My Suppliers for all University of California suppliers that match the criteria





#### Quick View of Search Results

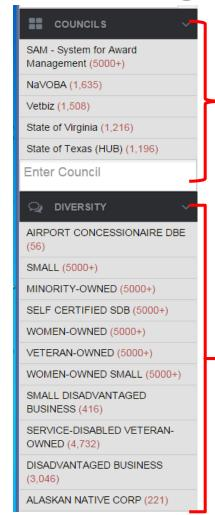
- 1 "Aerospace Fabrication" entered in the search field
- 2 Filtered for "California" as the STATE from the dropdown







### Filtering Results



Scroll down on the left navigation bar for additional filters, such as agencies and diversity categories.

The number in parentheses is the number of businesses that fall within the criterion.

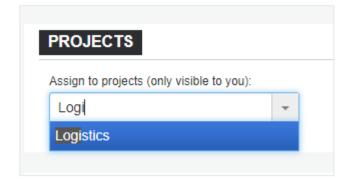
Narrow results by filtering on:

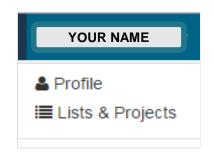
- Geographic area.
- NAICS code for the type of business.
- Or, any combination of available filters.




### **Lists and Projects**

Create custom lists of suppliers to track and share.







Create new lists by enter a list name or select from an existing list to add the supplier to the list.

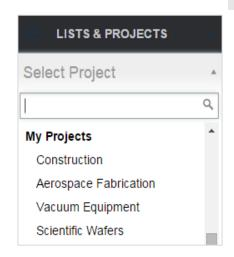
Open Lists & Projects from the dropdown menu to find your projects.



#### Lists & Projects



Share suppliers with your colleagues Follow suppliers to receive updates on changes.



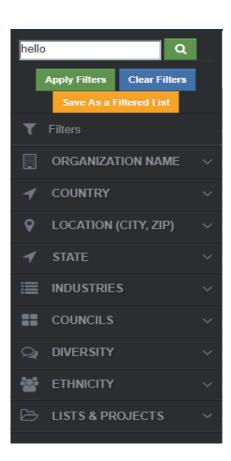
Restrict your searches to your own projects.



Share your projects with colleagues.



#### Save Searches



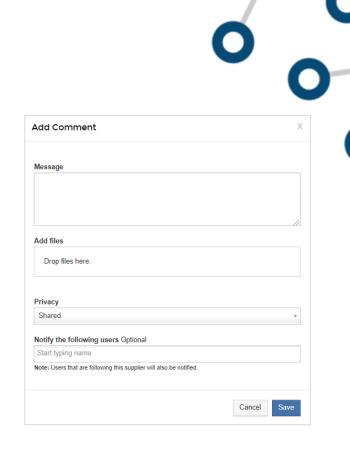
Search using any filters and SAVE your search criteria for future use.

AND

Share your saved search with others

AND

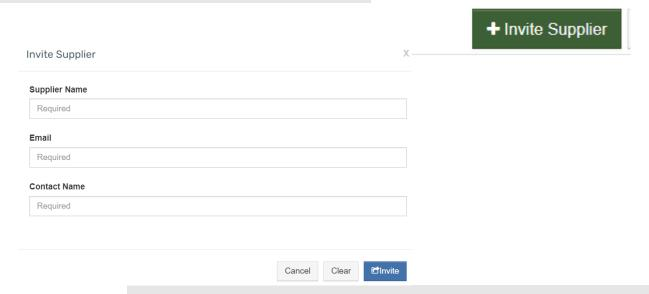
Be automatically notified if any additional suppliers meet the criteria



Adding a note, comment or file to any supplier and share with colleagues or only visible to the user.

### **Invite Suppliers**

Optional: Invite suppliers that are not in the database. Or UC top diverse suppliers with upcoming expirations.



Invite will trigger an automated email notification directing suppliers to SupplierOne to register.

#### Proprietary and Confidential

#### Invitation to Register in supplier.io Database

The University of California invites your company to register in the supplier.io database. Please use this registration to provide us with new, updated, and relevant information about your company.

#### Begin your registration by visiting

https://supplierone.co/

Frequently Asked Questions

#### Why register?

Buyers use the supplier io database to find potential suppliers who can meet their requirements. Completing your profile and keeping it updated will provide buyers with sufficient information to help make qualified decisions about your capabilities.

#### What information do I need to provide?

Please provide information about your company's capabilities, products and services, locations, contacts, size, and certifications.

#### Will this lead to more business from buyers?

Registration in the database is no guarantee of any contact, interest, or future business. However, registration increases your visibilities to buyers on the platform and makes it easier for them to find your company when opportunities arise.

#### How often should I update my information?

Buyers rely on the information in the database to accurate and current. It is recommended that you update your profile as your information changes, and at least once a year. If your information is not updated annually, your profile may be marked inactive and no longer visible to our buyers.

#### **Getting Help**

Questions or issues? We are here to help. Contact us at support@supplier.io.

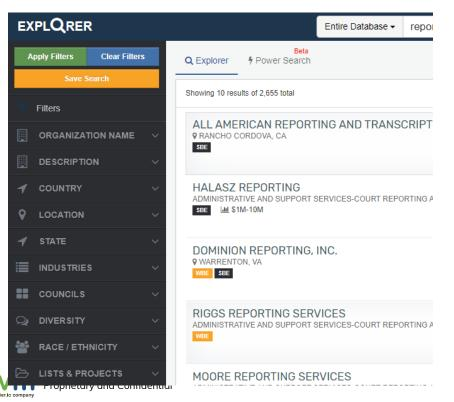


#### Power Search !!!



Power Search!! In beta – Game changer for procurement team users





Find the suppliers that provide the goods/services you are *really* looking for

Searches supplier web pages in addition to the information entered in the registration profile





#### SUPPLIER DISCOVERY


- More relevant searches through mapping with client/internal commodities find the suppliers your buyers are looking for!
- Greater detail with product/service level searches
- Searching diverse supplier websites from within Explorer (replace the need to search Google)





# **Accessing Explorer**

https://explorer.supplier.io/Login/sign\_in





# **User Friendly Tips**



**Supplier Searches:** Searching by supplier name: enter either entire supplier name or DBA name. Alternatively, you can enter one or two key words of the supplier name if using entire supplier name or DBA does not yield desired results. If the system doesn't pull the supplier name immediately, you can leave off LLC or Corp. for example to see if that yields a better search if you are unable to find the supplier.

**Keyword Search:** When searching for a specific product or services, try a couple different versions to help yield better results. The key word searches return suppliers that have at least one of the keywords listed in the suppliers' profile. For example, searching on 'Moving Services', the system will return suppliers that have the words 'Moving' and/or 'Services' listed somewhere in the suppliers' profile.

**ORGANIZATION NAME:** Utilize this filter if you are searching on a keyword that would need to be included in a diverse vendors name. For example, if you added in the word 'Medical' for the Organization Name filter, all suppliers that have the word 'Medical' in their company name would show up in the search results.

**NAICS code Searches**: Enter a NAICS code directly into the search to find suppliers tied to that specific NAICS code.

My Projects: Add your top tier diverse suppliers to the "My Projects" list for easier tracking. This list is static.



# **User Friendly Tips**



**Saved Searches**: Save a list of suppliers by diversity categories, geographical region, or by product category. You'll easily be able to download the list and share the list of suppliers amongst other users. Download supplier list to get the full supplier firmographic information. Suppliers listed in the saved search will automatically be updated based off the filters added.

**Power Search:** For very specific products or services searches. For example, you can search on any product or service to find diverse vendors. When searching on a keyword 'Software Publisher' the Power Search feature will return any vendors that list the words 'Software' and/or 'Publisher' on the company's website.

Enter multiple keywords in the Power Search tab to find multiple companies which provide those products/services entered in the search. For example, when searching for "Medical Supplies" you can enter in the keywords: medical, supplies, hospital equipment's, etc. all in one search to find multiple companies that provide those specific products or services.

**Product Categories Filter**: When searching in 'Entire Database' utilize the 'Product Categories' filter to help identify diverse vendors broken down by a specific product category. This will be helpful if you are struggling to find diverse vendors under the 'Power Search' feature.





# System Walkthrough



Thank you

support@supplier.io

708.236.2000

Mon-Fri 7am – 7pm CST

