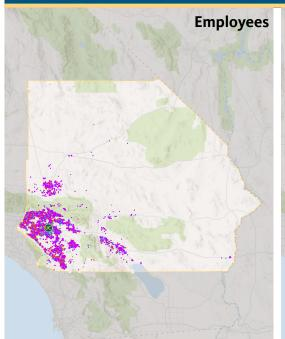
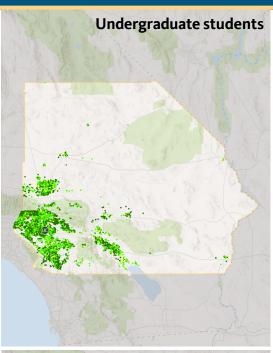
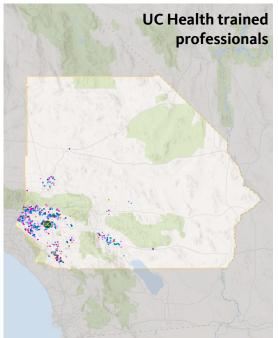
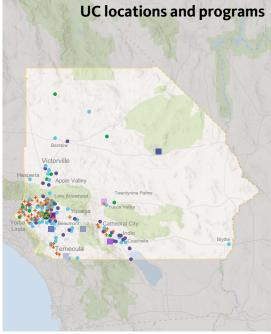
### UNIVERSITY OF CALIFORNIA IN YOUR REGION











# Inland Empire Home to UC Riverside

UC economic impacts		Fall 2024 undergraduates	21,631		
Economic output Employment impact Tax revenue	<b>\$3.2B</b> 25,577 <b>\$459.1 M</b>	Federal loan recipients \$25.5M Cal grant recipients \$110.7M UC grant recipients \$85.5M Pell grant recipients \$55.4M	6,325 11,616 12,219 11,948		
UC employees (Oct 2024; \$1.0B payr	-	<ul><li>no Pell grant</li><li>&lt; \$2,000</li></ul>	9,683 1,043		
<ul><li>Public service</li><li>Health services</li><li>Instructional</li><li>Research</li></ul>	8,980 1,666 2,312 1,463	<ul><li>\$2,000 - \$3,999</li><li>\$4,000 - \$6,000</li><li>&gt;\$6,000</li></ul>	1,674 7,547 1,684		
UC retirees (2024) UC alumni UC Health trained professionals	3,288 76,434 653	<ul> <li>UC locations and programs</li> <li>UC PRIME and patient care</li> <li>Health and nutrition</li> <li>Food and agriculture</li> <li>Student and other services</li> </ul>	71 117 31 173		
<ul> <li>Physicians</li> <li>Nurses</li> <li>Optometrists</li> <li>Dentists</li> <li>Veterinarians</li> <li>UC residents</li> </ul> PRIME student hometor Students represe		<ul> <li>UC Riverside</li> <li>UC Natural Reserves</li> <li>Box Springs Reserve</li> <li>Boyd Deep Canyon Desert Research Center</li> <li>Burns Piñon Ridge Reserve</li> <li>Emerson Oaks Reserve</li> <li>James San Jacinto Mountain Reserve</li> <li>Motte Rimrock Reserve</li> <li>Sweeney Granite Mountains Desert Research Center</li> </ul>			

Not all locations are visible due to map scale, proximity, and/or colocaton.

### UNIVERSITY OF CALIFORNIA IN YOUR REGION

## **Employers of UC Alumni** in the Inland Empire

Kaiser Permanente
HCA Healthcare
Arrowhead Regional Medical Center
Riverside University Health System
Inland Empire Health Plan
Abbott Laboratories
Gilead Sciences

Southern California Edison Loma Linda University

California Baptist University

Chaffey College

Mt. San Jacinto College Riverside City College

Unified School Districts:

Riverside, Val Verde, Moreno Valley Jurupa, San Bernadino City

Fontana, Corona-Norco, Alvord

California State Universities:

CSU-San Bernardino, CSU-Pomona, CSU-Fullerton

City and County Governments:

Riverside County, San Bernardino County City of Hope, City of Riverside

Amazon

Target

Disney

**ESRI** 

Google

Niagra Bottling

Northrop Grumman

Boeing

Naval Surface Warfare Center Corona Division United States Navy

U.S. Department of Veterans Affairs

**UC Agriculture & Natural Resources** 

San Bernardino & Riverside Coop Extension

**UC Riverside Technology Partnerships** 

Entrepreneurial Proof of Concept and Innovation Center
ExCITE startup incubator
SoCal OASIS innovation hub



UC Economic Impact	UC Riverside			UC System		
•						
Economic output	\$2,681.3 M			\$82,161.9 M		
Employment impact	21,635			529,119		
UC employees	people	payro	oll	people	payr	oll
UC employees (Fall 2024)	11,340	\$844	.3 M	274,420	\$27 <b>,</b>	400 M
UC retirees	2,100			85,200		
Federal research awards	Awards			Awards		
National Institute of Health	\$27.5 M			\$2,400 M		
National Science Foundation	\$24.8 M			\$516.9 M		
Department of Defense	\$2.7 M			\$348.0 M		
Department of Energy	\$6.3 M			\$135.8 M		
NASA	\$1.4 M			\$99.2 M		
Department of Agriculture	\$9.0 M			\$123.7 M		
Other agencies	\$7.8 M			\$3,220.9	M	
UC students	undergrad	duate	graduate	undergrad	luate	graduate
Students (fall 2024)	22,600		3,771	236,070		63,219
Total UC students	26,384		299,289			
UC UG student aid (Fall 2024)	people	awar	ds	people	awaı	·ds
UC grant	11,237	\$68.4	ł M	90,525	\$719	).3 M
Cal grant	10,583	\$94.3	3 M	76,408	\$760	).4 M
Pell grant	10,839	\$46.5	5 M	82,966	\$396	5.0 M
Alumni (as of 2018)	77,730 2.2 million		lion			

#### Top companies employing UC alumni

Google
Apple
Microsoft
Southern California Edison

Abbot Laboratories Genentech Intel Deloitte

Amazon Disney Yardi Kaiser Permanente Northrop Grumman Meta Salesforce Target

Wells Fargo Bank of America Raytheon Technologies