

The NIST Cybersecurity Framework (CSF) Unlocking CSF - An Educational Session

Robert Smith Systemwide IT Policy Director Compliance & Audit Educational Series

Today's reality

There are two kinds of big companies in the United States. There are those who've been hacked by the Chinese and those who don't know they've been hacked by the Chinese.

- FBI Director James Comey

In a 2014 FireEye / Mandiant report,

97% of the organizations analyzed had been breached.

"Hackers have already breached Internet-connected camera systems, smart TVs, and even baby monitors."

Molly Wood, The New York Times

There are two types of companies in the world: those that know they've been hacked, and those that don't.

- British Journalist Misha Glenny

"There's no perfect security, and security isn't an endpoint it's a never-ending journey."

.

John Klemens, Technical Director of IA Solutions, Telos Corporation

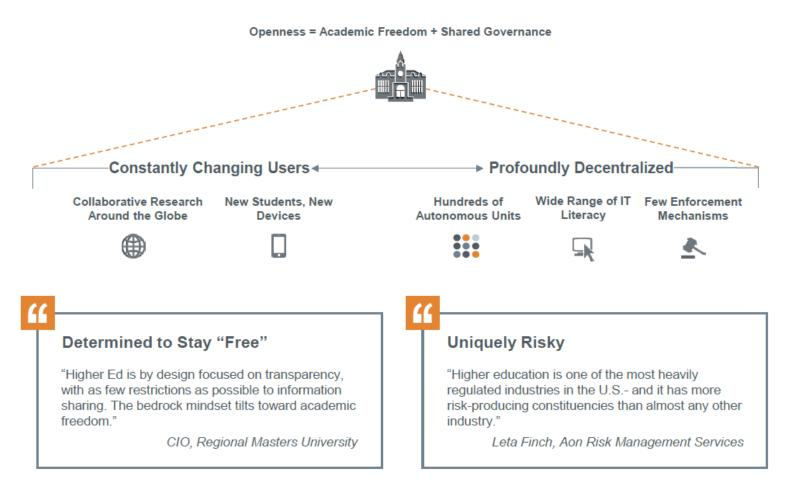
Incident patterns by industry minimum 25 incidents (only confirmed data breaches)

Crimeware	Cyber- espionage	Denial of Service	Everything Else	Stolen Assets	Misc. Errors	Card Skimmers	Point of Sale	Privilege Misuse	Web Apps
			1%	< 1 %	1%	<1 %	95%	1%	1%
	<u>7%</u>		17%	17%	27%			3%	30%

Incident patterns by industry minimum 25 incidents (only confirmed data breaches)
Accommodation (72), n=282
Educational (61), n=29



How Do We Protect an Institution Designed for Openness?



©2015 The Advisory Board Company • eab.com • 30696C

Source: EAB Interviews and Analysis

Threats are real, evolving, and sophisticated

- The "bad actors" are organized and coordinated
 - Nation-State
 - Criminal Syndicates
 - "Hacktivism" / politically driven
- They know how to get at what they want
 - Compromised devices ("hacked")
 - Compromised passwords ("phished" or harvested)
 - Lost and stolen devices
 - Insider (accidental or nefarious)

Think Different

Old Thinking – "Keep Out"

- Security is IT's job
- Perimeter defense
- Plugging the holes
- "If only we had more..."
 - Money, Time, People
- More money = More defense = more security
- End state "we are secure"

New Thinking – "Find and recover"

- Security is everyone's responsibility
- Asset inventory = new perimeter
 Separate assets based on risk
- Resources allocated based on risk
- Assume you are breached
 - Threat detection and identification
 - Find intruders and kick them out
 - Limit the damage they can do
 - Recovery
 - These are different spending priorities



End state – "managed risk"

Today's goal – unlock CSF







UNIVERSITY OF CALIFORNIA

Takeaway

- Identify Know your assets
- **Protect** Limit the damage
- **Detect** Find the bad actors
- Respond Hunt the bad actors and expel
- Recover Get back to a normal state

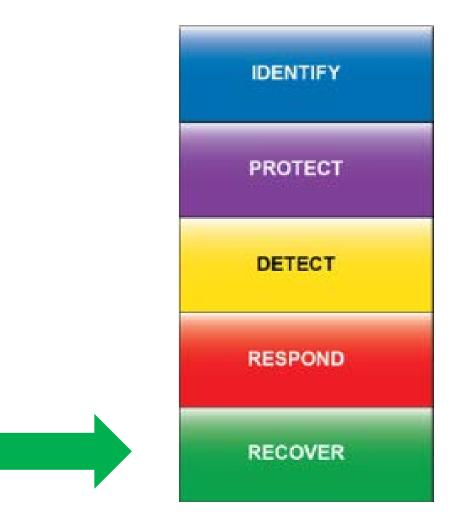
The Five Functions of the NIST CSF



Case Study – Hollywood Presbyterian

- Ransomware
- Locked-up hospital for more than a week!
- \$17K ransom paid!
 - But it could have been worse!
- Think different ...

The most important control?



UNIVERSITY OF CALIFORNIA

Introduction to the NIST CSF



UNIVERSITY OF CALIFORNIA

You just need to look in the right place.

NIST CSF

- NIST National Institute of Standards and Technology
- CSF Cyber<u>s</u>ecurity Framework issued February 2014
- Why?
 - NIST 800-53 is 462 pages long
 - How can organizations apply a 462 page standard?
 - The CSF is guidance, based on standards, guidelines, and practices, for organizations to better manage and reduce cybersecurity risk
 - Avoid using a checklist and think about risk
 - Designed to <u>foster risk and cybersecurity management</u> <u>communications amongst both internal and external</u> <u>organizational stakeholders</u>, as well as managed and reduce risk

CSF Introduction

- Provide a common taxonomy and mechanism:
 - 1. Describe current cybersecurity posture
 - 2. Describe target state for cybersecurity
 - Identify and prioritize opportunities for improvement within the context of a continuous and repeatable process
 - 4. Assess progress toward the target state
 - 5. Communicate among internal and external stakeholders about cybersecurity risk

CSF Overview

- Framework Implementation Tiers
 - Tiers provide context on how an organization views cybersecurity risk and the processes in place to manage that risk
- Framework Core
 - Set of cybersecurity activities, desired outcomes, and applicable references that are common across sectors
- Framework Profile
 - Represents the outcomes based on business needs that an organization has selected from the Framework Categories and Subcategories
 - The Profile can be characterized as the alignment of standards, guidelines, and practices to the Framework Core in a particular implementation scenario.



Maturity model

IMPLEMENTATION TIERS

UNIVERSITY OF CALIFORNIA

CSF Implementation Tiers - Maturity

- Tier 1 Partial
 - Cybersecurity risk management practices are <u>not formalized</u>, and risk is managed in an <u>ad hoc</u> and sometimes reactive manner.
 - Prioritization of cybersecurity activities may not be directly informed by organizational risk objectives, the threat environment, or business/mission requirements.
- Tier 2 Risk Informed
 - Risk management practices <u>are approved by management but may not be established as</u> <u>organizational-wide policy</u>.
 - Prioritization of cybersecurity activities is directly informed by organizational risk objectives, the threat environment, or business/mission requirements.
- Tier 3 Repeatable
 - Risk management practices are <u>formally approved and expressed as policy</u>. Organizational cybersecurity practices are <u>regularly updated based on the application of risk management</u> processes to changes in business/mission requirements and a changing threat and technology <u>landscape</u>.
- Tier 4 Adaptive
 - Adapts its cybersecurity practices based on <u>lessons learned and predictive indicators</u> derived from previous and current cybersecurity activities.
 - Through a process of <u>continuous improvement incorporating advanced cybersecurity technologies</u> and practices, the organization actively adapts to a changing cybersecurity landscape and responds to evolving and sophisticated threats in a timely manner.



Talking about security controls relative to risk

FRAMEWORK CORE – IPDR2

UNIVERSITY OF CALIFORNIA

CSF – 5 Functions

Detect Develop and implement the appropriate activities to identify the occurrence of a cybersecurity event. Respond Develop and implement the appropriate activities to take action regarding a detected cyber security event. Recover

Identify

Protect

Develop and implement the appropriate activities to maintain plans for resilience and to restore any capabilities or services that were impaired due to a cybersecurity event

Develop the organizational understanding to manage

delivery of critical infrastructure services.

cybersecurity risk to systems, assets, data, and capabilities

Develop and implement the appropriate safeguards to ensure





IDENTIFY
PROTECT
DETECT
RESPOND
RECOVER

It's pretty easy

- A fairly straight forward way to ask and describe, here are the main activities in
 - Identify, Project, Detect, Respond and Recover.
 - 5 Buckets
- The next level, categories, is not bad at 22
 - 3 to 6 per function
 - See the next slide \rightarrow

Function and Category Unique Identifiers

Function Unique Identifier	Function	Category Unique Identifier	Category		
		ID.AM	Asset Management		
		ID.BE	Business Environment		
ID	ID Identify		Governance		
		ID.RA	Risk Assessment		
		ID.RM	Risk Management Strategy		
		PR.AC	Access Control		
	Protect	PR.AT	Awareness and Training		
PR		PR.DS	Data Security		
		PR.IP	Information Protection Processes and Procedures		
		PR.MA	Maintenance		
		PR.PT	Protective Technology		
		DE.AE	Anomalies and Events		
DE	Detect	DE.CM	Security Continuous Monitoring		
			Detection Processes		
		RS.RP	Response Planning		
		RS.CO	Communications		
RS	Respond	RS.AN	Analysis		
		RS.MI	Mitigation		
		RS.IM	Improvements		
		RC.RP	Recovery Planning		
RC	RC Recover		Improvements		
		RC.CO	Communications		



Functions, Categories, Subcategories

- 5 Functions
- 22 Categories
 - Cybersecurity outcomes closely tied to programmatic needs and particular activities
 - Examples:
 - Asset Management
 - Access Control
 - Detection Processes
- 98 Sub categories
 - Examples
 - External system cataloged
 - Mobile devices with ePHI identified





Function	Category	Subcategory	Informative References
IDENTIFY (ID)	Asset Management (ID.AM): The data, personnel, devices, systems, and facilities that enable the organization to achieve business purposes are identified and managed consistent with their relative importance to business objectives and the organization's risk strategy.	ID.AM-1 : Physical devices and systems within the organization are inventoried	 CCS CSC 1 COBIT 5 BAI09.01, BAI09.02 ISA 62443-2-1:2009 4.2.3.4 ISA 62443-3-3:2013 SR 7.8 ISO/IEC 27001:2013 A.8.1.1, A.8.1.2 NIST SP 800-53 Rev. 4 CM-8
		ID.AM-2: Software platforms and applications within the organization are inventoried	 CCS CSC 2 COBIT 5 BAI09.01, BAI09.02, BAI09.05 ISA 62443-2-1:2009 4.2.3.4 ISA 62443-3-3:2013 SR 7.8 ISO/IEC 27001:2013 A.8.1.1, A.8.1.2 NIST SP 800-53 Rev. 4 CM-8
		ID.AM-3: Organizational communication and data flows are mapped	 CCS CSC 1 COBIT 5 DS805.02 ISA 62443-2-1:2009 4.2.3.4 ISO/IEC 27001:2013 A.13.2.1 NIST SP 800-53 Rev. 4 AC-4, CA-3, CA-9, PL-8
		ID.AM-4: External information systems are catalogued	 COBIT 5 APO02.02 ISO/IEC 27001:2013 A.11.2.6 NIST SP 800-53 Rev. 4 AC-20, SA-9
		ID.AM-5: Resources (e.g., hardware, devices, data, and software) are prioritized based on their classification, criticality, and business value	 COBIT 5 APO03.03, APO03.04, BAI09.02 ISA 62443-2-1:2009 4.2.3.6 ISO/IEC 27001:2013 A.8.2.1 NIST SP 800-53 Rev. 4 CP-2, RA-2, SA-14
		ID.AM-6: Cybersecurity roles and responsibilities for the entire workforce and third-party stakeholders (e.g., suppliers, customers, partners) are established	 COBIT 5 APO01.02, DSS06.03 ISA 62443-2-1:2009 4.3.2.3.3 ISO/IEC 27001:2013 A.6.1.1



Where are we and where are we going

CREATING A PROFILE

UNIVERSITY OF CALIFORNIA

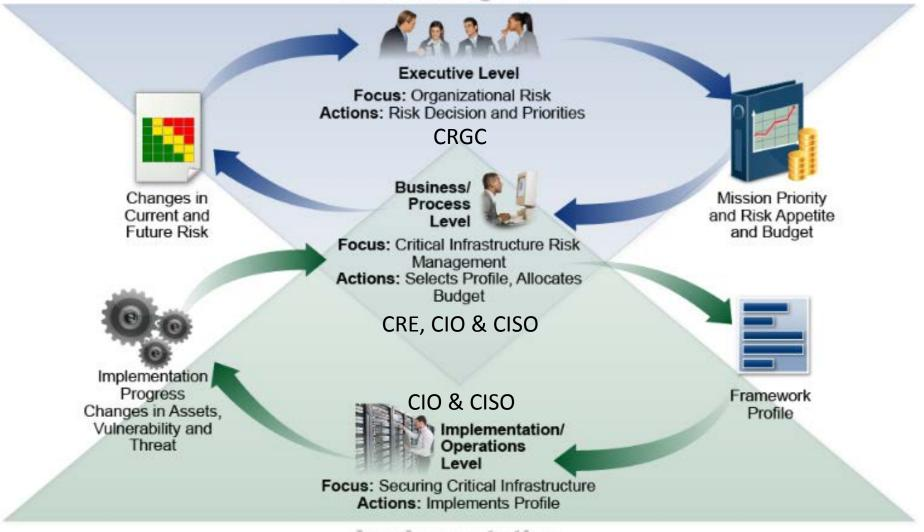
Recommended 7 Step Process

- Step 1: Prioritize and Scope
 - Identify business/mission objectives and high-level organizational priorities
- Step 2: Orient
 - Identify related systems and assets, regulatory requirements, and overall risk approach. The organization then identifies threats to, and vulnerabilities of, those systems and assets
- Step 3: Create a Current Profile
 - Which Category and Subcategory outcomes from the Framework Core are currently being achieved

Recommended 7 Step Process

- Step 4: Conduct a Risk Assessment
 - Analyzes the operational environment in order to discern the likelihood of a cybersecurity event and the impact that the event could have on the organization
- Step 5: Create a Target Profile
 - Framework Categories and Subcategories describing the desired cybersecurity outcome
- Step 6: Determine, Analyze, and Prioritize Gaps
 - Step 3 vs. Step 5
- Step 7: Implement Action Plan
 - Actions to take
 - Monitoring of the program

Risk Management



Implementation

Why is this important?

- UC is driving to adopt a common risk management framework
- NIST CSF provides the taxonomy and mechanisms to have the conversations across UC and with external consulting firms
 - Consistent
 - Auditable
- NIST 800-39 may drive the overall process flow
 - Managing electronic information security risk

Case Study University of Central Florida

- Feb 4, 2016 Student SSNs exposed in breach
 - 63,000 current and former students were accessed class action lawsuit filed within days
 - Weakness in architecture cited
 - Local database

The first group includes current student athletes, some former student athletes who last played for UCF in 2014-15 and some student staff members of UCF teams. Compromised personal information about these people includes first and last names, Social Security numbers, student ID numbers, sport, recruitment information and the number of credit hours taken and in progress.

- CSF
 - What do you think?


Case Study University of Central Florida

		ID.AM	Asset Management	
		ID.BE	Business Environment	
ID	ID Identify		Governance	
			Risk Assessment	
		ID.RM	Risk Management Strategy	
	Protect	PR.AC	Access Control	
		PR.AT	Awareness and Training	
PR		PR.DS	Data Security	
		PR.IP	Information Protection Processes and Procedures	
		PR.MA	Maintenance	
		PR.PT	Protective Technology	
	Detect	DE.AE	Anomalies and Events	
DE		DE.CM	Security Continuous Monitoring	
		DE.DP	Detection Processes	

Quick review

- CSF Cybersecurity Framework
- Governance is key investment decisions
- Taxonomy and mechanism to talk about cyber-risk
- 5 Functions
 - They are...?
- 22 Categories across the 5 Functions
- A 4-Tier Maturity Model
- A target profile process that maps where we are and where we <u>want</u> to be based on risk and governance

Continuous improvement and adjustment



IPDR2 5-22-98

Robert Smith robert.smith@ucop.edu