

THE UCSB EAOP DUAL SERVICE MODEL

The Balancing of Intensive Cohort Services & School Wide College Going Initiatives

Presented by:

- Catalina Mendiola, College Site Coordinator, South HS, Bakersfield
- Griselda Sanchez-Pelayo, College Site Coordinator, Channel Islands HS, Oxnard
- Rosa Martinez, Assistant Director
- Britt A. Ortiz, Director

Friday, June 17, 2016 UCOP CAP Forum: Diverse Strengths, Shared Vision



"TRADITIONAL" EARLY OUTREACH SERVICE MODELS

Cohort Service Models

Develop the Best & Brightest; Sheppard the talented few; small subset of all students in each grade; fosters intensive & long term relationships w/providers; and offers focused services. Facilitates rotating school service model, allows for more schools in region to be served, tends to revolve around weekly & monthly visitations & service delivery.

Whole School Service Models

Mass information dissemination; make all students aware; help everyone some versus a lot none; thin layer of coverage for all students in all grades; limited interpersonal relationships w/providers; and high demand for classroom access, assembly, or standing call outs. Continual on-going services at one or limited number of school sites, feeder school pattern, or district wide service model.



UCSB EAOP AT A GLANCE: EVOLUTION OF UCSB'S OUTREACH SERVICE MODEL

976-2005 Regional Coordination/ Intensive Cohort Services

- o ID Talented Few, Guide to College, Intermittent-**Rotational Services**
- Small Cohorts by Grade Level, I Staff/Multiple **School Sites**

1999-2006

College Site Coordinator/ School-wide Services

- o UC-centric, Intensive Cohort Services/Grade Level, Goal of 50-100 EAO studs/grade
- School Wide Workshops for College Prep Students, I FTE @ HS + Services to Feeders, .25% FTE/Mo **Academic Services** Coordinator (ASC)

2007-2017

College Site Coordinator/ **Dual Service** Model

- Intensive EAOP Cohort Services, A-G Eligible **Students**
- Sustained School-wide College Going Initiatives, All Students Regardless of Eligibility Status, min. 2 contacts/yr, I Staff @ HS & Limited Service to Feeders, .25% FTE/Mo Academic Services Coordinator (ASC)

university of california



UCSB EAOP AT A GLANCE: THE "DUAL SERVICE MODEL"

EAOP Utilizes Unique Combination of Strategies

- Intensive Cohort Services for EAOP Students (A-G Eligible)
- Whole School College Going Initiatives (CGI) by Grade (9-12)
- Sustained daily, weekly, monthly, annually by EAOP CSC

Enhances & Supplements School Site Efforts

- ► College & Career Readiness
- College Going Culture for all Stakeholders
- Academic Enrichment & Achievement
- College Eligibility, Application, and Admit Rates
- ► Enrollment Rates to California Public Higher Education



UCSB EAOP AT A GLANCE: EAOP COLLEGE SITE COORDINATOR (CSC) ROLE

- Provides Intensive EAOP Cohort Services, coordinates School-wide College Going Initiatives & Services
- Facilitates and Promotes College Going Culture every day, all week long, each month, and throughout the entire year, including the summer
- Integrated Into Whole School Context Counseling Department, Site Councils, ELAC, PTSA, Back To School Nights, Open House, School & District-Wide Services, Administration Relations, Special Projects, WASC Accreditation, Embedded in LCAP's
- Extensive Collaboration w/Regional Colleges & Universities and Other Pre-College Programs & Events, Enhances & Supplements School Site Efforts
- On-going School-wide Access to Students, Teachers, Academic Departments, Administrators, Parents, and School Site Resources
- Works Annually with Feeder Middle Schools to foster pre-high school college awareness



UCSB EAOP AT A GLANCE: EAOP ACADEMIC SERVICES COORDINATOR (ASC) ROLE

Study Skill Workshops: Time Management, Learning Styles, Value of Homework, etc.

- Writing Curriculum
- Study Group Formation

Testing Strategies: Multiple Choice, T/F, Short Answers, etc.

- SAT/ACT Test Prep Academies
- PSAT Prep & Follow-up, All-In Campaign, Assessment/Placement Testing

College Readiness Seminars (CRS): Focus on Education to Career Link

- Major, Careers, Lifestyle Workshops, 5 & 10 Year Education & Career Plans
- Personal Statement Workshops- Students & Teachers
- Coordinate Academic Tours & Matriculation Visits @ UCSB & Other Campuses



UCSB EAOP AT A GLANCE: VALUE ADDED BENEFITS & SPHERE OF INFLUENCE

- Annual Training w/Admissions, Financial Aid, Academic Departments, Student Support Services, etc.
- Intimate and immediate access to & awareness of all four systems of California Higher
 Education
- "Latest & greatest" policy & practice changes and updates
- Pre-existing campus wide interdepartmental relations, partnerships, and collaborations
- Direct access to higher education colleagues, associates, and program staff
- Standing partnerships with in & out of state institutions of higher education & precollege program partners



UCSB EAOP AT A GLANCE: ANNUAL MANDATORY PROFESSIONAL DEVELOPMENT

- ► UC & CSU HS Counselors Conferences
- College Board Conference
- CASFAA-CSAC HSCounselors Conference
- UCSB Financial Aid Office Updates

- UCSB Admissions Summer Co-Training
- EAOP Bi-Annual Training & Planning
- ▶ 2 yrs UCSB Admission Reader Training & Application Review



UCSB EAOP AT A GLANCE: SUPPLEMENTAL PROFESSIONAL DEVELOPMENT

- CAPP Demonstration Grant Conference, ERHS CAPP Team
- UC College Access & Preparation (CAP) Forum, Building Bridges to California's Future (UCOP)
- ▶ Tools Conference- Common Core State Standards, Intersegmental Coordinating Council (ICC)
- ► UCSB Transfer Transitions Course, Dr. Don Lubach, Assistant Dean of Students & Director of First Year & Graduate Initiatives
- Community College Early Preparation and Transfer Strategies, Ricardo Gamboa, Instructor, ELACC
- "Navigating the Community College Pathway: Issues, Challenges, and Possibilities," Veronica Fematt, PhD Student GGSE
- UCSB Educational Opportunity Program (EOP) Overview, Richard Teraoka, Director
- **Educational Policy and Changing Schools**, Dr. John Yun, Director UCEC/UCSB GGSE
- ▶ **US-Mex Immigration & Reflections on Early Outreach**, Dr. Veronica Castillo-Munoz, UCSB History Dept
- ► The Power of Mentoring, Dr. Victor Rios, UCSB Sociology Dept



UCSB EAOP AT A GLANCE: SUSTAINING THE DUAL SERVICE MODEL

Everyday, Every Month, All Year Round...



UCSB EAOP AT A GLANCE: DAILY ACCESS FOR STUDENTS, PARENTS & STAFF

- School site "Resident Expert" on higher education, financial aid, scholarships, and college preparation process
- Student drop-ins to assist with all aspects of the college application, Financial Aid, and matriculation processes
- Staff questions (especially new) about college, financial aid applications, matriculation process
- ▶ Drop-in and by appointment parent meetings
- ▶ Pre-college program collaboration, supervision & advisement
- Special Projects- UCSB, UCOP, School, District, Education Grants, WASC Process, LCAPs



UCSB EAOP AT A GLANCE: WHOLE SCHOOL COLLEGE GOING INITIATIVES

UC Success Night 2016

- Academic Recognitions (Advisement Opportunities)
- Higher Education Week (HEW I/II)
- School for Scientific Thought (SST)
- UC Success Night (UCSN)
- Recruitment for Summer Enrichment Programs
- SAT Prep Academies and Registration Campaigns
- Grade Level Parent Nights/Parent University
- Open House & 8th Grade
 Orientation
- 8th Grade Honor Roll Recruitment



HEW at Rio Mesa HS





UCSB EAOP AT A GLANCE: HIGH SCHOOL SERVICES & WORKSHOPS

- ► Transcript Evaluation, Above 2.5 GPA
- ► Academic Advisement, 9th 12th
- A-G Requirements Presentations
- ► UC-CSU Application Assistance, Snrs & Parents
- ▶ Personal Statements, 11th & 12th
- Financial Aid & Scholarships, 11th 12th
- ► PSAT, 9th 10th
- ► SAT/ACT Prep, IIth & I2th
- SAT/ACT Registration Campaigns
- Study Skills & Testing Strategies, 8th I 2th
- Academic Achievers Receptions for A-G Completers

- College Making It Happen Presentations, 9th & 10th
- Parent Meetings- ELAC, Back to School Night, Open House
- UC Success Night- Celebration of Snrs Admitted to UC System
- Higher Education Week I/II, Mobile College Fair, Jrs & Snrs
- 2016 Education, Leadership, Careers Conference @ UCSB
- Summer Enrichment Program Recruitment
- Concurrent Enrollment Book Stipend Program



UCSB EAOP AT A GLANCE: INTENSIVE EAOP COHORT SERVICES FRAMEWORK

EAOP CSC Carpinteria HS



CSC Services

ASC Services

Grade	Services Provided
9 th Grade	Academic Advising4yr PlanCareer Exploration
10 th Grade	 Academic Advising Choosing a Major/ Career PSAT Follow-Up
II th Grade	 Academic Advising Fin Aid Award Letter ACT/SAT Registration Imagining College Life
I2 th Grade	 Academic Advising Fin Aid Award Letter Field Trip Matriculation ACT/SAT Registration Personal Statement



WHOLE SCHOOL COLLEGE GOING INITIATIVES FRAMEWORK

EAOP ASC Workshop



CSC Services

ASC Services

Grade	Services Provided
9 th Grade	CMIHTime ManagementHomework
10 th Grade	A-GsDream a Little DreamCareer Exploration
II th Grade	 A-Gs Validation Fin Aid Personal Statements 4 Systems & Majors
12 th Grade	 Application Prep Fin Aid Matriculation Personal Statements



UCSB EAOP AT A GLANCE: WHOLE SCHOOL SERVICES UC-CSU ELIGIBLE STUDENTS

UC Success Night 2016



CSC Services

ASC Services

Grade	Services Provided
9 th Grade	Academic Recognition
10 th Grade	Academic RecognitionSMR Program Recruitment
II th Grade	 Academic Recognition SMR Program Recruitment Higher Education Week II ACT/SAT Prep
I2 th Grade	 Academic Recognition Application Workshops Higher Education Week I UC Success Night ACT/SAT Prep



THE DUAL SERVICE MODEL

Historical Perspectives of Success



AN "UNDEFEATED" MODEL OF SUCCESSFUL OUTCOMES

- ▶ II sites, II increases in College Going Applications & Admission Rates
- Increases in California Public Higher Education Enrollment Rates
- Improved a-g Completion Rates Across Multiple High School Sites
- Model Works Regardless of School Size, Location, or Student Demographics
- Enhances and Supplements School's College & Career Readiness Efforts
- Positive preliminary indicators at 4 new Partnership High Schools
- ▶ All Sites are Currently Co-Funded in 6 Districts, 8 HS, 4 MS & 16 Elementary
- All EAOP Service Agreements Embedded in LCAPs and some WASC Plans



CALIFORNIA PUBLIC HIGHER EDUCATION ENROLLMENT RATES 1996-2010

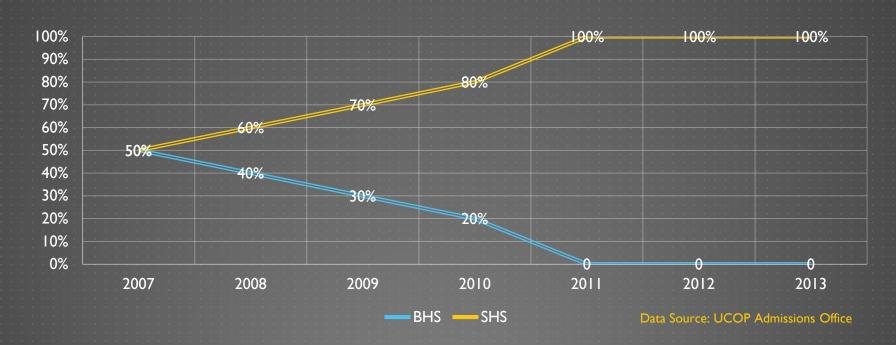
	1996	1997	1998	1999	2000	2001	2002	2003	2004	2005	2006	2007	2008	2009	2010
ннѕ	42%	43%	55%	34%	63%	59%	<u>68%</u>	58%	56%	59%	<u>67%</u>	<u>75%</u>	<u>74%</u>	<u>73%</u>	61%
CIHS	38%	40%	44%	45%	44%	43%	43%	48%	47%	49%	<u>52%</u>	<u>57%</u>	<u>57%</u>	<u>51%</u>	<u>59%</u>
RMHS	61%	53%	62%	39%	62%	64%	<u>70%</u>	<u>73%</u>	64%	63%	<u>71%</u>	<u>78%</u>	87 %	71%	67%
LHS	38%	40%	44%	45%	44%	43%	43%	48%	47%	49%	<u>52%</u>	<u>57%</u>	<u>57%</u>	<u>51%</u>	<u>59%</u>
FHS	40%	57%	50%	29%	38%	46%	51%	50%	<u>64%</u>	56%	<u>65%</u>	<u>68%</u>	<u>64%</u>	73 %	<u>64%</u>
SHS	29%	28%	30%	41%	46%	44%	50%	36%	35%	43%	52%	58%	59%	55%	<u>57%</u>

Data Source: California Post Secondary Education Commission (CPEC) 1996-2012



UCSB EAOP AT A GLANCE: SHS VS. BHS PERCENTAGE OF TIME AT EACH SCHOOL

2007-2013 EAOP CSC LEVEL OF SERVICE PERCENT OF TIME AT EACH SCHOOL PER WEEK





UCSB EAOP AT A GLANCE: SHS VS. BHS DUPLICATED UC APPLICATIONS

2007-2013 BHS VS SHS DUPLICATED UC APPLICATIONS





UCSB EAOP AT A GLANCE: UCSB EAOP PARTNERSHIP HIGH SCHOOLS

Student Academic Preparation and Educational Partnerships (SAPEP)

Annual Accountability & Outcome Indicators











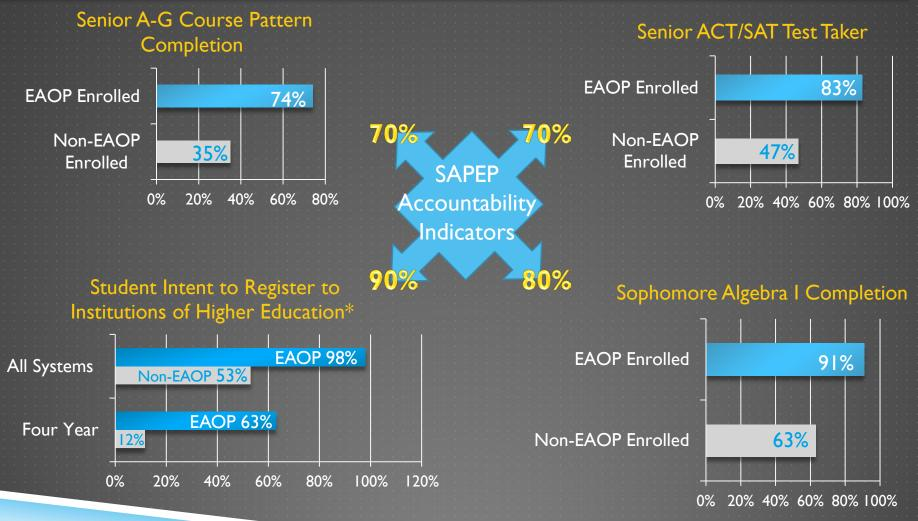


UCSB EAOP AT A GLANCE: PARTNERSHIP SCHOOLS BY COUNTY & DISTRICT 15-16

County	School District	School Name
Kern	Kern HSD	South High School
Ventura	Fillmore Unified	Fillmore High School
	Oxnard Union	Rio Mesa High SchoolChannel Islands High School
Santa	Carpinteria Unified	Carpinteria High School
Barbara	Santa Maria Joint Union	Ernest Righetti High SchoolPioneer Valley High SchoolSanta Maria High School
	Santa Maria Bonita	 Fesler Junior High Kunst Junior High El Camino Junior High Arrellanes Junior High 16 Elementary Schools



2014-15 SAPEP AT A GLANCE: EAOP ENROLLED VS NON-EAOP STUDENTS

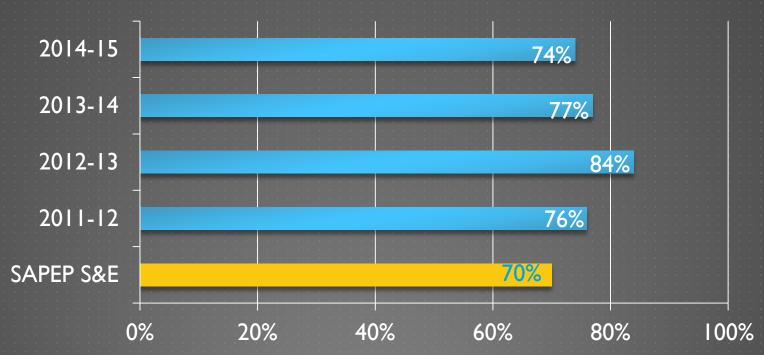




Data Source: UCSB EAOP SAPEP Report 2014-15

UCSB EAOP AT A GLANCE: SAPEP OUTCOMES 2011-2015

EAOP Completion of A-G Course Pattern at Graduation

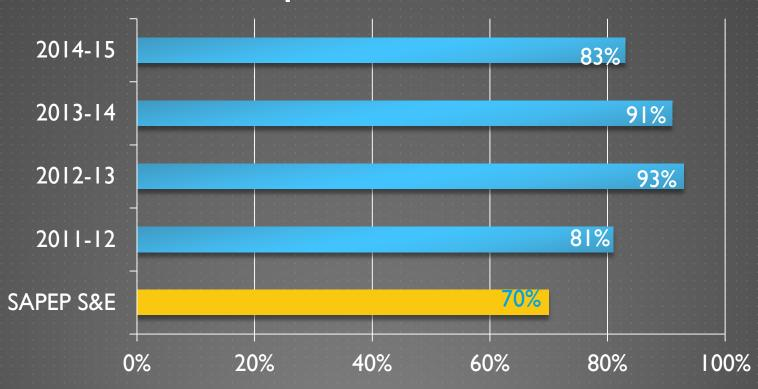


Data Source: UCSB EAOP SAPEP Reports 2011-15



UCSB EAOP AT A GLANCE: SAPEP OUTCOMES 2011-2015

EAOP Completion of Entrance Exams

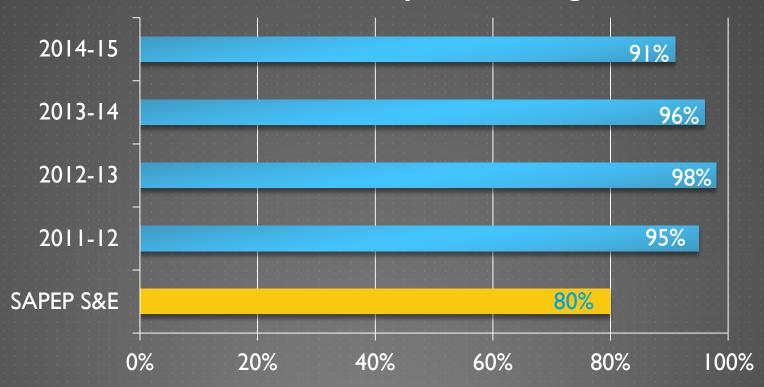


Data Source: UCSB EAOP SAPEP Reports 2011-15



UCSB EAOP AT A GLANCE: SAPEP OUTCOMES 2011-2015

EAOP 9th Grade Completion of Algebra I



Data Source: UCSB EAOP SAPEP Reports 2011-15



UCSB EAOP AT A GLANCE: SAPEP OUTCOMES 2011-2015

- 3,794 Transcripts evaluated by five EAOP CSC during the 2014-15 academic year to establish student's A-G eligibility status for grades 9th 12th, GPA Above 2.50
- 1,347 9th 12th grade students were enrolled in UCSB EAOP at the 8 services high schools
- 46% of ALL students, or 6,018 students, grades 9-12th, in eight high schools received at least 2 services from EAOP staff
- 84% of ALL students, or 4,846, 9-12th grades, in four high schools received at least 2 services from EAOP staff
- 180 seniors at 6 high schools participated in EAOP's College Readiness Academies (CRA) from June to August 2015
- A total of **2,262 EAOP** services were provided to eight high schools
- 31% of all EAOP services provided were Classroom Presentations (704 Services)
- 31% of all EAOP services provided were focused on university applications, completions of the FAFSA/Dream Application, and matriculation assistance (705 Services)



UCSB EAOP AT A GLANCE: EAOP COLLEGE PREP SERVICES

EAOP College Prep Services											
# of Services Student Contacts* Classroom Presentations											
2015-16 (Preliminary)	2,654	53,296	984								
2014-15	2,205	36,897	687								

*I Student Can Generate Multiple Contacts

Data Source: UCSB EAOP SVR Reports 2014-2016



UCSB EAOP AT A GLANCE: DUAL SERVICES ENROLLMENT 2014-15

	F	ull Time S	Services	5	Pa	art Time	ALL	Full time only		
Schools	SHS	RMHS	CHS	FHS	CIHS	SMHS	ERHS	PVHS	(8 HS)	(4 HS)
9-12 th Grade Students w/2+Services	1672	1820	65 I	784	222	348	244	383	6124	4927
School Enrollment	1952	2166	65 I	1029	2550	2578	2082	2734	15742	5798
% w/2+ services	86%	84%	100%	76%	9%	13%	12%	14%	39%	85%

Data Source: UCSB EAOP SVR Reports 2014-2015



UCSB EAOP AT A GLANCE: UC ADMISSIONS TRENDS & OUTCOME HIGHLIGHTS F2016

		2016				2015			2014		2013		
		Apps	Adms	Adm Rate									
Channel Islands	All Students	91	58	64%	70	32	46%	64	30	47%	68	39	57%
Cha	Latino Students	80	52	65%	54	22	41%	44	21	48%	47	26	55%
nteria	All Students	37	21	57%	26	17	65%	30	17	57%	34	19	56%
Carpinteria	Latino Students	22	13	59%	Ш	6	55%	21	10	48%	21	10	48%
SMJUHSD	All Students	209	134	64%	197	112	57%	183	110	60%	170	97	57%
	Latino Students	151	92	61%	140	68	49%	123	73	59%	117	61	52%

PVHS, SMHS, ERHS

Data Source: UCOP Information Center

